2020 Census Profile Update

DOUGLAS COUNTY, COLORADO

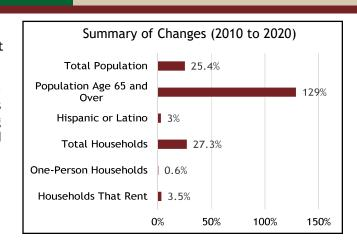


Another Decade of Change

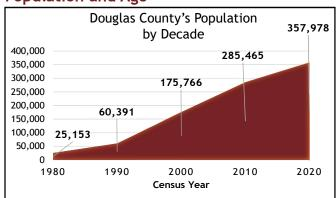
The 2020 Census is the 24th census in U.S. history and the first time that all households were invited to respond to the census online.

The U.S. Census Bureau made significant operational changes to respond to changing circumstances with COVID-19. The 2020 Census was a questionnaire with 9 questions asking for the number of people living in the household, the household make-up, type of housing tenure, and

The 2020 Census reported that the population of Douglas County is 357,978. This indicates a 25.4% increase in 10 years! In comparison to other Colorado counties, Douglas County is the third fastest growing county.

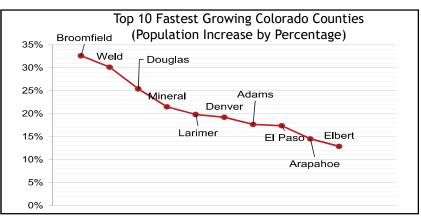


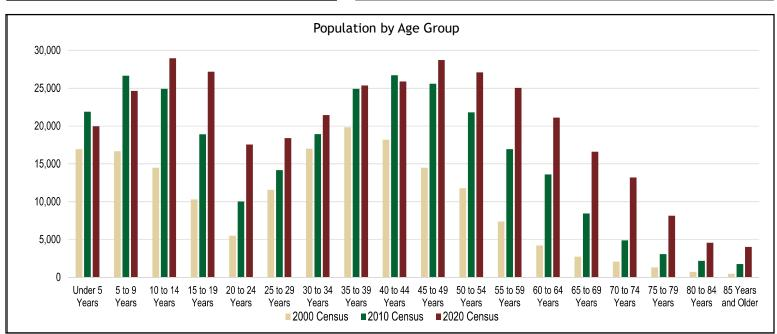
Population and Age






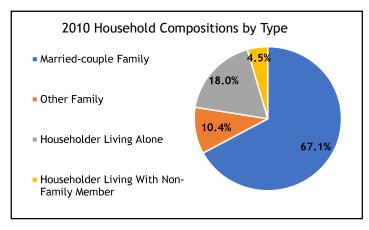
| | 2000 Census | 2010 Census | 2020 Census | Percent Change (2010 to 2020) |
|----------------------------------|----------------|----------------|----------------|-----------------------------------|
| Population | 175,766 | 285,465 | 357,978 | 25.4% |
| Population Under 18 Years Old | 55,477 | 87,012 | 91,972 | 5.7% |
| Population Age 65 and Over | 7,322 | 20,343 | 46,579 | 129% |
| Median Age in Years | 33.7 | 36.6 | 39.1 | Change from 2000: 5.4 years |

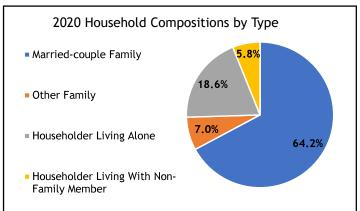




Race and Ethnicity







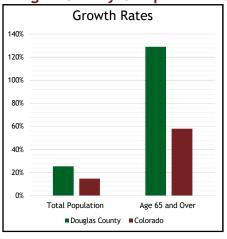
Households

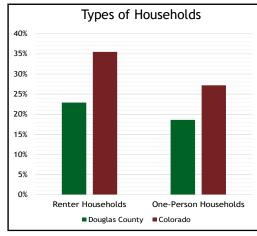
| Households by Type | 2010 Census | 2020 Census | Percent Change |
|---|----------------|----------------|-------------------|
| Total Households | 102,018 | 129,862 | 27.3% |
| Married-Couple Family | 68,449 | 83,357 | 21.8% |
| Married Couples with Own Children Under 18 Years Old | 36,855 | 38,584 | 4.7% |
| Other Family | 10,659 | 9,154 | -14.1% |
| Single-Parents with Own Children Under 18 Years Old | 7,113 | 6,831 | -4.0% |
| Householder Living Alone | 18,325 | 24,186 | 32.0% |
| Person 65 Years or Over Living Alone | 3,758 | 8,652 | 130.2% |
| Householder Living with Non-Family Member | 4,585 | 7,494 | 63.4% |
| Unmarried Partner Households with No Related Family Members | 2,935 | 4,937 | 68.2% |

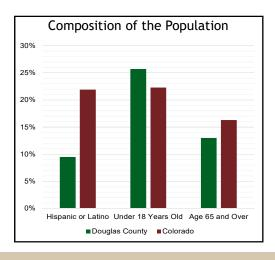
| Housing Units | 2010 Census | 2020 Census | Percent Change |
|-------------------------|----------------|----------------|-------------------|
| Total Housing Units | 106,859 | 135,643 | 26.9% |
| Occupied Housing | 102,018 | 129,862 | 27.3% |
| Vacant Housing Units | 4,841 | 5,781 | 19.4% |
| Vacancy Rate | 4.5% | 4.3% | -4.4% |
| Renter Occupied | 19,788 | 29,774 | 50.5% |
| Owner Occupied | 82,230 | 100,088 | 21.7% |
| Percent Renter Occupied | 19.4% | 22.9% | 3.5% Increase |
| Percent Owner Occupied | 80.6% | 77.1% | 3.5% Decrease |



Douglas County Compared to Colorado







Department of Community Development Community and Resource Services